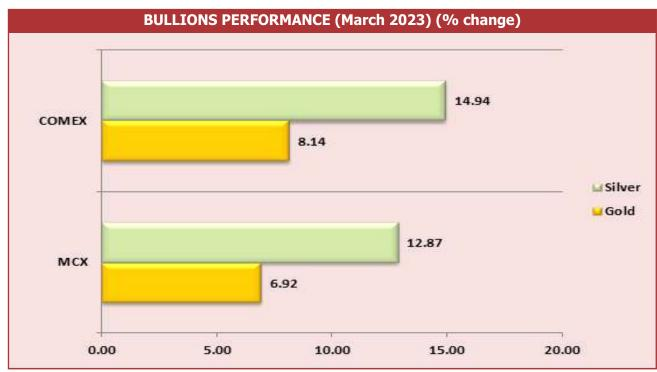
# **SPECIAL MONTHLY REPORT ON**

# BULLIONS

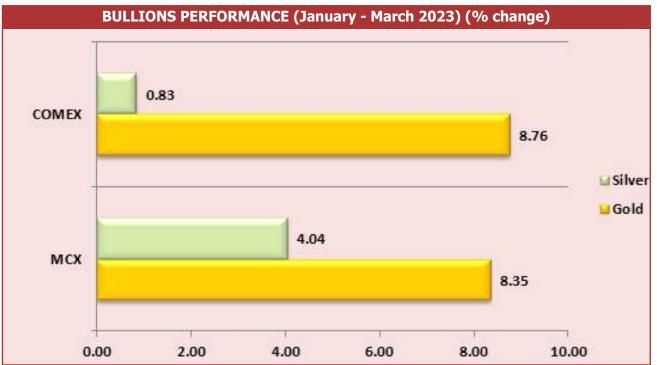
**APRIL 2023** 







Source: Reuters & SMC Research



Source: Reuters & SMC Research

In March, gold prices registered more than 8% gain on Comex after its biggest monthly decline in February since June 2021. The gold prices also posted a second straight quarterly rise, the best quarterly result since Q2 2020, as growing bets that the U.S. Federal Reserve will slow the pace of interest rate hikes drew investors to the metal. Gold gained \$150 in March- its best month since July 2020. The recent global banking turmoil drove bets that the Fed would tone down its rate hike approach. The Fed indicated it was on the verge of pausing further increases in borrowing costs, boosting non-yielding gold's appeal. On the physical front, China's February net gold imports via Hong Kong nearly tripled from the previous month. Silver prices performed better than gold with almost 15% gain in Comex & 13% gain in MCX due to twin support of rise in gold and base metals.



# **Outlook**

- Looking ahead in April, gold & silver prices will continue to trade with high volatility.
- Recent banking sector stress and the possibility of a follow-on credit crunch bring the U.S. closer to recession,
  Minneapolis Fed president Neel Kashkari said. However, U.S. Federal Reserve officials said there was no
  indication financial stress was worsening.
- A somewhat firmer dollar and a rebound in equity markets and risk appetite may probably drive gold lower, but bullion is likely to get continued support from big macro developments. The U.S. central bank last month raised rates by an expected 25 basis points, but its policy statement no longer said "ongoing increases" would likely be appropriate, indicating a clear shift in its stance.
- According to the CME FedWatch Tool, there is a 48.4% % chance of a 25bps rate hike in May.
- It is unclear whether the volatility in the banking sector is over. Barclays warned that the banking crisis is likely far from over, as a "second wave" of deposit outflows is coming.
- The economic conditions will only get worse as it takes up to 12 months before consumers start to feel the effects of the Federal Reserve's monetary policy tightening. While interest rates, at 5%, are still relatively low compared to historic levels, the rate of change has been unprecedented.
- In the meantime, the gold-backed ETF trends are reversing after significant outflows last year. In the past two weeks, ETF net buying was at 36 tonnes.





Source: Reuters

Source: Reuters





Source: Reuters

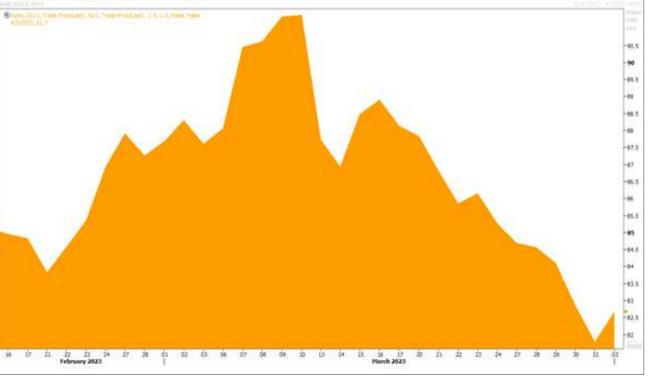
In April, Gold may trade in range of 53000-61000 and Silver may also witness huge volatility and trade in the range of 63000-74000 levels. On COMEX, gold may trade in range of \$1935-\$2015 and Silver may trade in range of \$22.90-\$25.00. Buy on dip should be best strategy.





#### Source: Reuters

# **Gold-Silver ratio on COMEX**



Source: Reuters

**Analysis:** In March, gold-silver ratio declined from 88 to 83 as the silver prices performed more than gold. Now the ratio may move in the range of 79-97 in April.



# **SPDR Gold trust holding**



Source: goldprice.org

**Analysis:** SPDR gold share prices are climbing since November 2022 but lost momentum in February-23 and slide to level near 169. The prices again climbed to high of 186 in March and now may trade in the range of 172-190 in near term.

### SMC COMMODITY RESEARCH DESK



## Corporate Office:

11/6B, Shanti Chamber, Pusa Road, New Delhi - 110005 Tel: +91-11-30111000 www.smcindiaonline.com

#### Mumbai Office:

Lotus Corporate Park, AWing 401/402, 4th Floor, Graham Firth Steel Compound, Off Western Express Highway, Jay Coach Signal, Goreagon (East) Mumbai - 400063 Tel: 91-22-67341600,

Fax: 91-22-67341697

#### Kolkata Office:

18, Rabindra Sarani, Poddar Court, Gate No-4, 5th Floor, Kolkata-700001 Tel.: 033 6612 7000/033 4058 7000 Fax: 033 6612 7004/033 4058 7004

SMC Global Securities Ltd. (hereinafter referred to as "SMC") is regulated by the Securities and Exchange Board of India ("SEBI") and is licensed to carry on the business of broking, depository services and related activities. SMC is a registered member of National Stock Exchange of India Limited, Bombay Stock Exchange Limited, MSEI (Metropolitan Stock Exchange of India Ltd.) and M/s SMC Comtrade Ltd is a registered member of National Commodity and Derivative Exchange Limited and Multi Commodity Exchanges of India and other commodity exchanges in India. SMC is also registered as a Depository Participant with CDSL and NSDL. SMC's other associates are registered as Merchant Bankers, Portfolio Managers, NBFC with SEBI and Reserve Bank of India. It also has registration with AMFI as a Mutual Fund Distributor.

SMC is a SEBI registered Research Analyst having registration number INH100001849. SMC or its associates has not been debarred/ suspended by SEBI or any other regulatory authority for accessing /dealing in securities/commodities market.

The views expressed by the Research Analyst in this Report are based solely on information available publicly available/internal data/ other reliable sources believed to be true. SMC does not represent/ provide any warranty expressly or impliedly to the accuracy, contents or views expressed herein and investors are advised to independently evaluate the market conditions/risks involved before making any investment decision. The research analysts who have prepared this Report hereby certify that the views /opinions expressed in this Report are their personal independent views/opinions in respect of the subject commodity.

DISCLAMIER: This Research Report is for the personal information of the authorized recipient and doesn't construe to be any investment, legal or taxation advice to the investor. It is only for private circulation and use. The Research Report is based upon information that we consider reliable, but we do not represent that it is accurate or complete, and it should not be relied upon as such. No action is solicited on the basis of the contents of this Research Report. The Research Report should not be reproduced or redistributed to any other person(s) in any form without prior written permission of the SMC. The contents of this material are general and are neither comprehensive nor inclusive. Neither SMC nor any of its affiliates, associates, representatives, directors or employees shall be responsible for any loss or damage that may arise to any person due to any action taken on the basis of this Research Report. It does not constitute personal recommendations or take into account the particular investment objectives, financial situations or needs of an individual client or a corporate/s or any entity/s. All investments involve risk and past performance doesn't guarantee future results. The value of, and income from investments may vary because of the changes in the macro and micro factors given at a certain period of time. The person should use his/her own judgment while taking investment decisions.

Please note that SMC its affiliates, Research Analyst, officers, directors, and employees, including persons involved in the preparation or issuance if this Research Report: (a) from time to time, may have long or short positions in, and buy or sell the commodity thereof, mentioned here in or (b) be engaged in any other transaction involving such commodities and earn brokerage or other compensation or act as a market maker in the commodities discussed herein(c) may have any other potential conflict of interest with respect to any recommendation and related information and opinions. All disputes shall be subject to the exclusive jurisdiction of Delhi High court. All disputes shall be subject to the exclusive jurisdiction of Delhi High court.