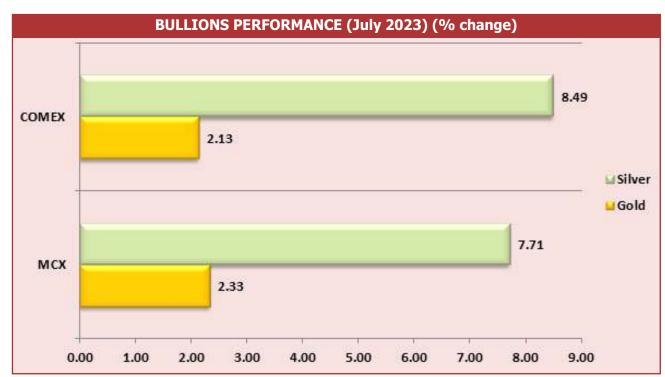
SPECIAL MONTHLY REPORT ON

BULLIONS

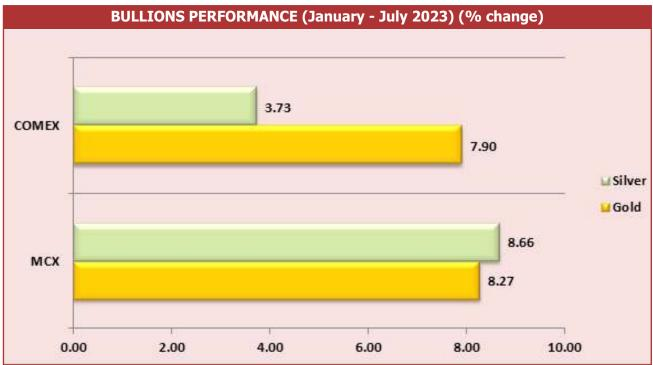
AUGUST 2023







Source: Reuters & SMC Research



Source: Reuters & SMC Research

In July, gold prices registered their best monthly gain in four, helped by a weaker dollar and expectations that major global central banks are nearing a peak with interest rate hikes. The dollar index, meanwhile, posted its second straight monthly decline, making gold more attractive for other currency holders. Recent data showing signs of cooling inflation in the United States has raised expectations that the Federal Reserve was closer to ending its fastest rate hiking cycle since the 1980s. The Fed raised rates by a quarter of a percentage point in last week of July month and Chair Jerome Powell said inflation was yet to "credibly" return to its 2% target. Two European Central Bank policymakers on Friday raised the prospect of an end to the ECB's steepest and longest string of interest rate rises, as the outlook for the euro zone economy worsened despite stubbornly high inflation.



Persistent economic uncertainty created robust physical demand for gold supporting prices at record levels during the second quarter, according to the latest research from the World Gold Council.

Outlook

- Looking ahead in August, gold & silver prices will continue to trade with high volatility. Market dynamics will be favourable for gold in the near term. Due to better economic data, the fear of economic recession has reduced, due to which investors are attracted to the US Dollar Index. However, major central banks' continued tightening stance on monetary policy could hurt the global economy, which could support precious metals in the near term.
- Both gold and silver will be benefitted from growing perceptions that the Federal Reserve may end its tightening cycle. After raising interest rates by 25 basis points last week, Fed Chair Jerome Powell said that the central bank is keeping its options open and will be heavily data-dependent ahead of September's decision.
- Along with shifting U.S. monetary policy, analysts note that robust economic activity is also supporting silver prices. Silver's industrial demand continues to be driven by the global green energy transition.
- According to the CME FedWatch Tool, markets see a 79.5% chance that interest rates will remain unchanged in September.
- "Global gold jewelry consumption in Q2 of 476t was 3% higher y/y as strength in China outweighed weakness in India," the WGC said. "In the context of the very high gold price environment, jewelry demand has been remarkably resilient so far this year. Prospects for the sector for the rest of the year are muted, given that prices have remained well supported and consumers across much of the globe face a deteriorating economic picture."





Weekly Gold Price Movement in MCX

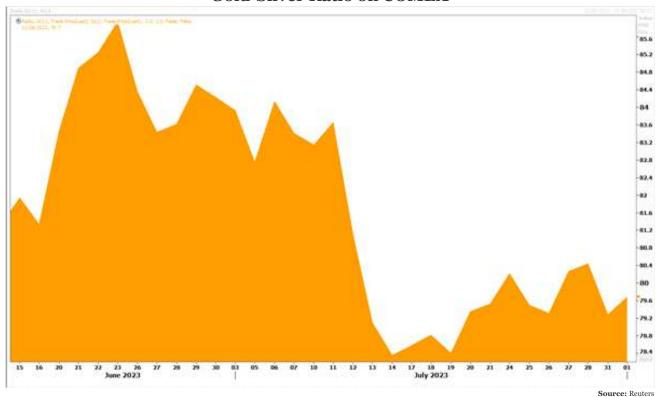


Weekly Gold Price Movement in COMEX

In August, gold prices may continue to witness bullish movement and possible range would be 57600-62000. On the other hand, Silver may trade in the range of 70400-78300.



Gold-Silver Ratio on COMEX



Analysis: In July, the gold-silver ratio has slipped from 84 to below 79 as Silver perform more than gold. Now in August the ratio may move in the range of 74-83.

SMC COMMODITY RESEARCH DESK



Corporate Office:

11/6B, Shanti Chamber, Pusa Road, New Delhi - 110005 Tel: +91-11-30111000 www.smcindiaonline.com

Mumbai Office:

Lotus Corporate Park, AWing 401/402, 4th Floor, Graham Firth Steel Compound, Off Western Express Highway, Jay Coach Signal, Goreagon (East) Mumbai - 400063

Tel: 91-22-67341600, Fax: 91-22-67341697

Kolkata Office:

18, Rabindra Sarani, Poddar Court, Gate No-4, 5th Floor, Kolkata - 700001 Tel.: 033 6612 7000/033 4058 7000

Fax: 033 6612 7004/033 4058 7004

Investments in securities market are subject to market risks, read all the related documents carefully before investing. Registration granted by SEBI and certification from NISM in no way guarantee performance of the intermediary or provide any assurance of returns to investors. The securities quoted are for illustration only and are not recommendatory. SMC is a SEBI registered Research Analyst having registration number INH100001849. CIN: L74899DL1994PLC063609.

SMC Global Securities Ltd. (hereinafter referred to as "SMC") is regulated by the Securities and Exchange Board of India ("SEBI") and is licensed to carry on the business of broking, depository services and related activities. SMC is a registered member of National Stock Exchange of India Limited, Bombay Stock Exchange Limited, MSEI (Metropolitan Stock Exchange of India Ltd.) and M/s SMC Comtrade Ltd is a registered member of National Commodity and Derivative Exchange Limited and Multi Commodity Exchanges of India and other commodity exchanges in India. SMC is also registered as a Depository Participant with CDSL and NSDL. SMC's other associates are registered as Merchant Bankers, Portfolio Managers, NBFC with SEBI and Reserve Bank of India. It also has registration with AMFI as a Mutual Fund Distributor.

SMC is a SEBI registered Research Analyst having registration number INH100001849. SMC or its associates has not been debarred/ suspended by SEBI or any other regulatory authority for accessing /dealing in securities/commodities market.

The views expressed by the Research Analyst in this Report are based solely on information available publicly available/internal data/ other reliable sources believed to be true. SMC does not represent/provide any warranty expressly or impliedly to the accuracy, contents or views expressed herein and investors are advised to independently evaluate the market conditions/risks involved before making any investment decision. The research analysts who have prepared this Report hereby certify that the views/opinions expressed in this Report are their personal independent views/opinions in respect of the subject commodity.

DISCLAMIER: This Research Report is for the personal information of the authorized recipient and doesn't construe to be any investment, legal or taxation advice to the investor. It is only for private circulation and use. The Research Report is based upon information that we consider reliable, but we do not represent that it is accurate or complete, and it should not be relied upon as such. No action is solicited on the basis of the contents of this Research Report. The Research Report should not be reproduced or redistributed to any other person(s)in any form without prior written permission of the SMC. The contents of this material are general and are neither comprehensive nor inclusive. Neither SMC nor any of its affiliates, associates, representatives, directors or employees shall be responsible for any loss or damage that may arise to any person due to any action taken on the basis of this Research Report. It does not constitute personal recommendations or take into account the particular investment objectives, financial situations or needs of an individual client or a corporate/s or any entity/s. All investments involve risk and past performance doesn't guarantee future results. The value of, and income from investments may vary because of the changes in the macro and micro factors given at a certain period of time. The person should use his/her own judgment while taking investment decisions.

Please note that SMC its affiliates, Research Analyst, officers, directors, and employees, including persons involved in the preparation or issuance if this Research Report: (a) from time to time, may have long or short positions in, and buy or sell the commodity thereof, mentioned here in or (b) be engaged in any other transaction involving such commodities and earn brokerage or other compensation or act as a market maker in the commodities discussed herein(c) may have any other potential conflict of interest with respect to any recommendation and related information and opinions. All disputes shall be subject to the exclusive jurisdiction of Delhi High court.