

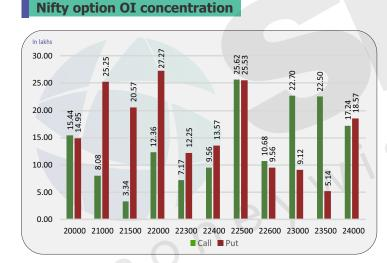
DERIVATIVE RESEARCH

Index level

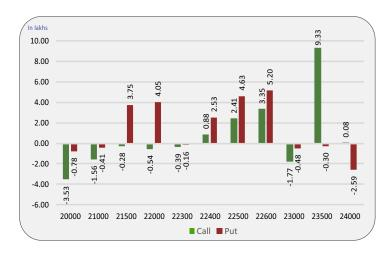
Index	Close	S1	S2	R1	R2
NIFTY	22603	22400	22300	22600	22700
BANKNIFTY	47914	47700	47500	48100	48300

Nifty snapshot

	01-Apr	28-Mar
Nifty Spot	22462.00	22326.90
Nifty Apr	22602.60	22488.20
Nifty May	22739.00	22635.10
Chg. OI (Apr) (%)	-7.19	27.67
Chg. OI (May) (%)	-47.11	0.99
50 Day SMA	21964	21965
100 Day SMA	21355	21333
200 Day SMA	20393	20384



Nifty option OI change



April 02, 2024

Nifty outlook

Gift Nifty 22546 (-57)

Today the markets are likely to open on negative note. All the emerging markets are trading in green. The coming session is likely to witness a range of 22400 on declines and 22600 on advances.

Stock is in ban period

No Stocks

Sentiment indicator

	N				
	01-Apr	28-Mar	27-Mar	26-Mar	22-Mar
NIFTY Discount/Premium	140.60	161.30	208.15	255.85	238.60
COST OF CARRY%	0.72	0.68	0.69	0.69	0.66
PCR(OI)	1.20	1.21	1.25	1.30	1.21
PCR(VOL)	1.15	1.25	1.19	1.40	1.21
A/D RATIO(Nifty 50)	1.72	6.00	0.69	0.81	3.00
A/D RATIO(All FO Stock)*	4.97	2.25	0.76	2.12	1.81
IMPLIED VOLATILITY	11.38	12.32	12.14	12.18	11.52
VIX	12.08	12.83	12.70	12.82	12.22
HISTORICAL VOLATILITY	14.58	14.6	14.59	14.62	14.65
				*All	Future Stock

Nifty v/s OI

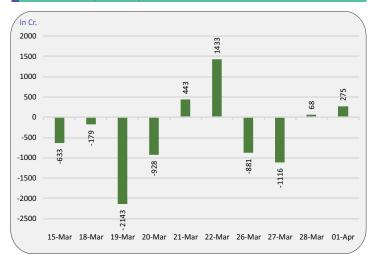
Date	Nifty	% Change	Open Interest	% Change
20-Mar	22076	0.1%	3080100	8.7%
21-Mar	22267	0.9%	3399300	10.4%
22-Mar	22335	0.3%	4073150	19.8%
26-Mar	22261	-0.3%	5931950	45.6%
27-Mar	22332	0.3%	8352800	40.8%
28-Mar	22488	0.7%	10663650	27.7%
01-Apr	22603	0.5%	9897250	-7.2%

Fund flow (FII/DII)

	Net investment (in cr)
FII INDEX FUTURE	275
FII INDEX OPTION	-7064
FII STOCK FUTURE	1020
FII STOCK OPTION	401
FII CASH	-522
DII CASH	1,208



FII'S activity in Nifty future



Nifty discount / premium



Top 10 long build up

	LTP	% Change	Open Interest	% OI Change	
HINDCOPPER	311.8	10.86%	30687000	11.71%	
SRF	2634.2	2.34%	4.30E+06	10.69%	
ICICIPRULI	618.4	1.03%	10729500	8.71%	
MRF	135376.5	1.31%	47355	8.02%	
GODREJPROP	2401.3	3.81%	4321075	7.06%	
VOLTAS	1155.8	4.44%	6622800	7.04%	
RAMCOCEM	851.9	4.25%	4625700	6.85%	
JSWSTEEL	877.7	<mark>4</mark> .85%	21319875	6.79%	
LUPIN	1636.1	0.78%	6023100	6.65%	
INDUSTOWER	316.8	8.07%	89596800	6.53%	
				11	
Top 10 short build up					

Top 10 short build up

	LTP	% Change	Open Interest	% OI Change
COFORGE	5525.9	-0.33%	1585950	10.99%
LTIM	4919.7	-1.22%	3293550	9.87%
TATACONSUM	1095.1	-0.98%	12684600	8.07%
HINDPETRO	472.5	-1.16%	36679500	7.39%
APOLLOTYRE	468.8	-0.26%	12418500	7.30%
TRENT	3917.4	-1.56%	2828000	7.23%
EICHERMOT	3964.2	-2.16%	4143125	6.34%
TITAN	3767.1	-1.61%	4990475	5.50%
TECHM	1253.2	-0.38%	13452600	5.15%
SBILIFE	1501.0	-0.78%	8529750	4.44%

Indices to out perform

	Closing	% Change
METAL	8563	3.70%
SMALLCAP	15768	3.26%
ENERGY	39490	1.20%
PSU BANK	7113	1.51%
PSE	9292	1.87%

Indices to under perform

	Closing	% Change
FMCG	53889	-0.11%
IT	35043	0.41%
AUTO	21385	-0.16%
REALTY	940	4.36%
INFRA	8423	1.04%

Stocks to out perform

	Closing	% Change
INDUSTOWER	316.8	8.07%
RECLTD	463.8	2.10%
HDFCAMC	3782.9	1.01%
M&MFIN	288.5	2.94%
GAIL	183.3	0.52%

Stocks to under perform

Closing	% Change
6293.2	1.42%
1233.9	-1.79%
1025.1	1.45%
1788.3	3.40%
84.1	2.44%
	6293.2 1233.9 1025.1 1788.3



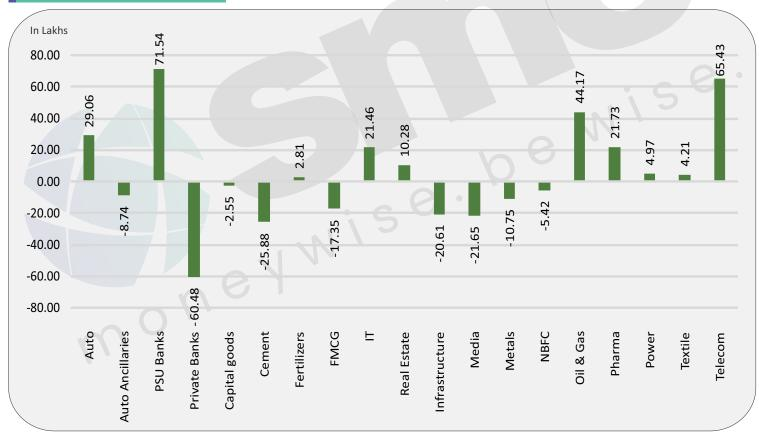
Sector overview

Scrips/Indexs	OI	Volume	Price	Remark
	Change	Change (%)	Change	
Auto	2905500	-49.7%	-0.3%	Short Buildup
Auto Ancillaries	-874250	-56.3%	1.5%	Short Covering
PSU Banks	7153975	-58.1%	1.0%	Long Buildup
Private Banks	-6048400	-58.0%	1.8%	Short Covering
Capital goods	-255300	-62.1%	1.3%	Short Covering
Cement	-2588106	-48.1%	2.3%	Short Covering
Fertilizers	281450	-49.6%	1.5%	Long Buildup
FMCG	-1734775	-74.0%	-0.4%	Long Unwinding
IT	2146325	-63.5%	0.8%	Long Buildup
Real Estate	1027500	77.3%	4.9%	Long Buildup

Sector overview

Scrips/Indexs	OI	Volume	Price	Remark
	Change	Change (%)	Change	
Infrastructure	-2061000	-51.9%	2.3%	Short Covering
Media	-2164500	-52.2%	3.6%	Short Covering
Metals	-1074825	-20.0%	4.3%	Short Covering
NBFC	-541673	-54.5%	2.6%	Short Covering
Oil & Gas	4416500	-70.8%	0.6%	Long Buildup
Pharma	2172650	-59.6%	1.4%	Long Buildup
Power	496500	-49.0%	2.2%	Long Buildup
Textile	420780	-1.2%	1.6%	Long Buildup
Telecom	6543200	-27.1%	3.5%	Long Buildup

Change in sector open interest





E-mail: smc.care@smcindiaonline.com



Corporate Office: 11/6B, Shanti Chamber, Pusa Road, New Delhi - 110005 Tel: +91-11-30111000 www.smcindiaonline.com

Mumbai Office:

Lotus Corporate Park, A Wing 401/402, 4th Floor, Graham Firth Steel Compound, Off Western Express Highway, Jay Coach Signal, Goreagon (East) Mumbai - 400063 Tel: 91-22-67341600, Fax: 91-22-67341697

Kolkata Office:

18, Rabindra Sarani, Poddar Court, Gate No-4, 5th Floor, Kolkata - 700001 Tel.: 033 6612 7000/033 4058 7000 Fax: 033 6612 7004/033 4058 7004

Investments in securities market are subject to market risks, read all the related documents carefully before investing. Registration granted by SEBI and certification from NISM in no way guarantee performance of the intermediary or provide any assurance of returns to investors. The securities quoted are for illustration only and are not recommendatory. SMC is a SEBI registered Research Analyst having registration number INH100001849. CIN : L74899DL1994PLC063609.

SMC Global Securities Ltd. (hereinafter referred to as "SMC") is regulated by the Securities and Exchange Board of India ("SEBI") and is licensed to carry on the business of broking, depository services and related activities. SMC is a registered member of National Stock Exchange of India Limited, Bombay Stock Exchange Limited, MSEI (Metropolitan Stock Exchange of India Ltd) and M/s SMC Comtrade Ltd is a registered member of National Commodity and Derivative Exchange Limited and Multi Commodity Exchanges of India and other commodity exchanges in India. SMC is also registered as a Depository Participant with CDSL and NSDL. SMC's other associates are registered as Merchant Bankers, Portfolio Managers, NBFC with SEBI and Reserve Bank of India. It also has registration with AMFI as a Mutual Fund Distributor.

SMC is a SEBI registered Research Analyst having registration number INH100001849. SMC or its associates has not been debarred/ suspended by SEBI or any other regulatory authority for accessing /dealing in securities market. SMC or its associates or its Research Analyst or his relatives do not hold any financial interest in the subject company interest at the time of publication of this Report. SMC or its associates or its Research Analyst or his relatives do not hold any financial interest in the subject company, at the end of the month immediately preceding the date of publication of this Report. SMC or its associates its Research Analyst or his relatives does not have any material conflict of interest at the time of publication of this Report.

SMC or its associates/analyst has not received any compensation from the subject company covered by the Research Analyst during the past twelve months. The subject company has not been a client of SMC during the past twelve months. SMC or its associates has not received any compensation or other benefits from the subject company covered by analyst or third party in connection with the present Research Report. The Research Analyst has not served as an officer, director or employee of the subject company covered by him/her and SMC has not been engaged in the market making activity for the subject company covered by the Research Analyst in this report.

The views expressed by the Research Analyst in this Report are based solely on information available publicly available/internal data/ other reliable sources believed to be true. SMC does not represent/ provide any warranty expressly or impliedly to the accuracy, contents or views expressed herein and investors are advised to independently evaluate the market conditions/risks involved before making any investment decision. The research analysts who have prepared this Report hereby certify that the views /opinions expressed in this Report are their personal independent views/opinions in respect of the subject company.

Disclaimer: This Research Report is for the personal information of the authorized recipient and doesn't construe to be any investment, legal or taxation advice to the investor. It is only for private circulation and use. The Research Report is based upon information that we consider reliable, but we do not represent that it is accurate or complete, and it should not be relied upon as such. No action is solicited on the basis of the contents of this Research Report. The Research Report should not be reproduced or redistributed to any other person(s)in any form without prior written permission of the SMC. The contents of this material are general and are neither comprehensive nor inclusive. Neither SMC nor any of its affiliates, associates, representatives, directors or employees shall be responsible for any loss or damage that may arise to any person due to any action taken on the basis of this Research Report. It does not constitute personal recommendations or take into account the particular investment objectives, financial situations or needs of an individual client or a corporate/s or any entity/s. All investments involve risk and past performance doesn't guarantee future results. The value of, and income from investments may vary because of the changes in the macro and micro factors given at a certain period of time. The person should use his/her own judgment while taking investment decisions. Please note that SMC its affiliates, Research Analyst, officers, directors, and employees, including persons involved in the preparation or issuance if this Research Report: (a) from time to time, may have long or short positions in, and buy or sell the securities thereof, of the subject company(ies) discussed herein or may perform or seek to perform investment banking services for such company(ies) or act as advisor or lender/borrower to such subject tomay any ther upont for interest with respect to any recommendation and related information and opinions. All disputes shall be subject to the exclusive jurisdiction o