

DERIVATIVE RESEARCH

April 09, 2024

Index level

Index	Close	S1	S2	R1	R2
NIFTY	22749	22700	22600	22900	23000
BANKNIFTY	48691	48500	48300	48900	49100

Nifty outlook

Gift Nifty 22839 (+90)

Today the markets are likely to open on positive note. All the emerging markets are trading in green. The coming session is likely to witness a range of 22700 on declines and 22900 on advances.

Nifty snapshot

	08-Apr	05-Apr
Nifty Spot	22666.30	22513.70
Nifty Apr	22748.50	22595.50
Nifty May	22879.85	22728.20
Chg. OI (Apr) (%)	8.05	-1.26
Chg. OI (May) (%)	28.72	2.34
50 Day SMA	22071	22058
100 Day SMA	21513	21492
200 Day SMA	20490	20481

Stock is in ban period

BANDHANBNK, SAIL, ZEEL

Nifty option OI concentration

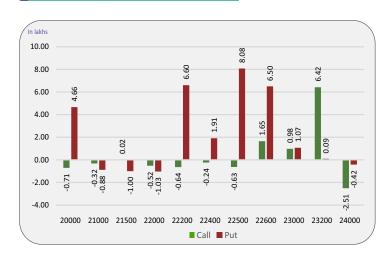


Sentiment indicator

	08-Apr	05-Apr	04-Apr	03-Apr	02-Apr
NIFTY Discount/Premium	82.20	81.80	97.60	107.95	124.20
COST OF CARRY%	0.77	0.73	0.73	0.72	0.72
PCR(OI)	1.25	1.18	1.20	1.20	1.20
PCR(VOL)	1.30	1.03	1.07	1.16	1.17
A/D RATIO(Nifty 50)	3.45	0.63	0.81	0.58	1.23
A/D RATIO(All FO Stock)*	1.46	1.44	0.75	0.86	2.65
IMPLIED VOLATILITY	11.07	10.79	10.80	10.90	10.98
VIX	11.61	11.34	11.22	11.37	11.65
HISTORICAL VOLATILITY	14.44	14.44	14.48	14.51	14.55

*All Future Stock

Nifty option OI change



Nifty v/s OI

Date	Nifty	% Change	Open Interest	% Change
28-Mar	22488	0.7%	10663650	27.7%
01-Apr	22603	0.5%	9897250	-7.2%
02-Apr	22578	-0.1%	10051250	1.6%
03-Apr	22543	-0.2%	10129250	0.8%
04-Apr	22612	0.3%	9809350	-3.2%
05-Apr	22596	-0.1%	9685800	-1.3%
08-Apr	22749	0.7%	10465700	8.1%

Fund flow (FII/DII)

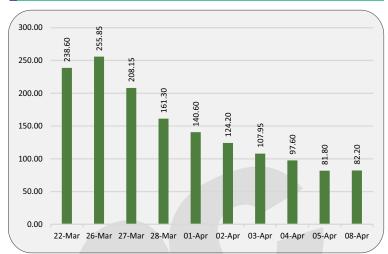
	Net investment (in cr)
FII INDEX FUTURE	1262
FII INDEX OPTION	-30525
FII STOCK FUTURE	623
FII STOCK OPTION	-393
FII CASH	-685
DII CASH	3,471



FII'S activity in Nifty future



Nifty discount / premium



Top 10 long build up

	LTP	% Change	Open Interest	%OIChange
LICHSGFIN	650.4	0.42%	21252000	19.03%
NAUKRI	6235.2	9.62%	1.33E+06	14.44%
LAURUSLABS	465.2	5.31%	13083200	10.97%
PIIND	3967.1	2.03%	1475750	7.09%
GUJGASLTD	566.5	2.80%	6496250	6.87%
EXIDEIND	377.9	17.13%	22568400	6.65%
INDIACEM	231.6	2.25%	26442200	6.12%
TATACHEM	1134.5	0.44%	11899800	5.99%
RAMCOCEM	852.3	1.21%	6953850	4.26%
ASHOKLEY	178.0	0.65%	94985000	3.70%

Indices to out perform

	Closing	% Change
AUTO	22068	2.16%
BANK	48582	0.18%
ENERGY	39951	1.27%
FIN SERVICE	21605	0.22%
SMALLCAP	16407	0.32%

Top 10 short build up

	LTP	% Change	Open Interest	%OI Change
OBEROIRLTY	1539.0	-1.26%	5312300	8.43%
RECLTD	455.5	-3.91%	45068000	7.95%
WIPRO	479.6	-1.38%	59386500	7.32%
BSOFT	734.8	-2.11%	7505000	7.08%
JUBLFOOD	454.4	-1.79%	16621250	6.15%
IDEA	13.2	-1.13%	2224800000	5.23%
ADANIPORTS	1355.3	-1.68%	36516800	4.66%
CHOLAFIN	1203.6	-1.26%	9386875	4.64%
SUNTV	611.0	-1.72%	5794500	4.41%
DIXON	7670.3	-0.44%	1224900	4.33%

Indices to under perform

	Closing	% Change
IT	35064	-0.52%
MIDCAP	13957	-0.15%
PSU BANK	7241	-0.89%
MEDIA	1902	-0.77%
PHARMA	19219	0.30%

Stocks to out perform

	Closing	% Change
EXIDEIND	377.9	17.13%
RECLTD	455.5	-3.91%
HDFCAMC	3675.2	-0.31%
M&MFIN	300.1	0.22%
GAIL	201.5	5.08%

Stocks to under perform

	Closing	% Change
DRREDDY	6198.6	-0.14%
GODREJCP	1251.7	3.19%
MFSL	1039.2	2.04%
UBL	1837.9	1.24%
SBICARD	725.4	-1.09%



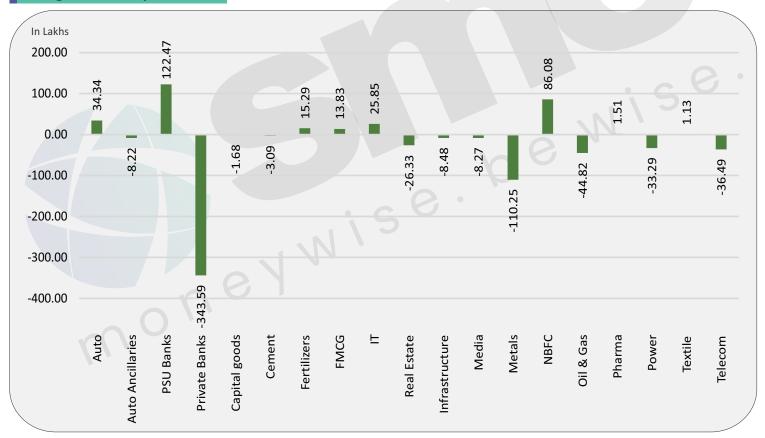
Sector overview

Scrips/Indexs	OI	Volume	Price	Remark
	Change	Change (%)	Change	
Auto	3434250	83.0%	1.5%	Long Buildup
Auto Ancillaries	-822200	175.7%	1.6%	Short Covering
PSU Banks	12246850	-15.7%	-0.8%	Short Buildup
Private Banks	-34359200	-37.3%	-0.3%	Long Unwinding
Capital goods	-168300	11.7%	0.1%	Short Covering
Cement	-309374	-8.3%	0.8%	Short Covering
Fertilizers	1528700	-47.7%	-0.3%	Short Buildup
FMCG	1382750	-3.7%	0.4%	Long Buildup
IT	2585075	63.0%	-0.9%	Short Buildup
Real Estate	-2633350	54.7%	2.3%	Short Covering

Sector overview

Scrips/Indexs	OI	Volume	Price	Remark
	Change	Change (%)	Change	
Infrastructure	-848250	-24.4%	-1.1%	Long Unwinding
Media	-826500	26.2%	-1.8%	Long Unwinding
Metals	-11024750	-9.8%	1.1%	Short Covering
NBFC	8607987	-1.3%	0.1%	Long Buildup
Oil & Gas	-4482325	8.0%	1.9%	Short Covering
Pharma	151300	-10.5%	0.2%	Long Buildup
Power	-3328950	15.8%	1.2%	Short Covering
Textile	113310	131.7%	1.3%	Long Buildup
Telecom	-3649250	35.7%	2.7%	Short Covering

Change in sector open interest





E-mail: smc.care@smcindiaonline.com



Corporate Office:

11/6B, Shanti Chamber, Pusa Road, New Delhi - 110005 Tel: +91-11-30111000 www.smcindiaonline.com

Mumbai Office:

Lotus Corporate Park, AWing 401/402, 4th Floor, Graham Firth Steel Compound, Off Western Express Highway, Jay Coach Signal, Goreagon (East) Mumbai - 400063 Tel: 91-22-67341600, Fax: 91-22-67341697

Kolkata Office:

18, Rabindra Sarani, Poddar Court, Gate No-4, 5th Floor, Kolkata - 700001 Tel.: 033 6612 7000/033 4058 7000 Fax: 033 6612 7004/033 4058 7004

Investments in securities market are subject to market risks, read all the related documents carefully before investing. Registration granted by SEBI and certification from NISM in no way guarantee performance of the intermediary or provide any assurance of returns to investors. The securities quoted are for illustration only and are not recommendatory. SMC is a SEBI registered Research Analyst having registration number INH100001849. CIN: L74899DL1994PLC063609.

SMC Global Securities Ltd. (hereinafter referred to as "SMC") is regulated by the Securities and Exchange Board of India ("SEBI") and is licensed to carry on the business of broking, depository services and related activities. SMC is a registered member of National Stock Exchange of India Limited, Bombay Stock Exchange Limited, MSEI (Metropolitan Stock Exchange of India Ltd) and M/s SMC Comtrade Ltd is a registered member of National Commodity and Derivative Exchange Limited and Multi Commodity Exchanges of India and other commodity exchanges in India. SMC is also registered as a Depository Participant with CDSL and NSDL. SMC's other associates are registered as Merchant Bankers, Portfolio Managers, NBFC with SEBI and Reserve Bank of India. It also has registration with AMF1 as a Mutual Fund Distributor.

SMC is a SEBI registered Research Analyst having registration number INH100001849. SMC or its associates has not been debarred/ suspended by SEBI or any other regulatory authority for accessing /dealing in securities market. SMC or its associates or its Research Analyst or his relatives do not hold any financial interest in the subject company interest at the time of publication of this Report. SMC or its associates or its Research Analyst or his relatives do not hold any actual/beneficial ownership of more than 1% (one percent) in the subject company, at the end of the month immediately preceding the date of publication of this Report. SMC or its associates its Research Analyst or his relatives does not have any material conflict of interest at the time of publication of this Report.

SMC or its associates/analyst has not received any compensation from the subject company covered by the Research Analyst during the past twelve months. The subject company has not been a client of SMC during the past twelve months. SMC or its associates has not received any compensation or other benefits from the subject company covered by analyst or third party in connection with the present Research Report. The Research Analyst has not served as an officer, director or employee of the subject company covered by him/her and SMC has not been engaged in the market making activity for the subject company covered by the Research Analyst in this report.

The views expressed by the Research Analyst in this Report are based solely on information available publicly available/internal data/ other reliable sources believed to be true. SMC does not represent/provide any warranty expressly or impliedly to the accuracy, contents or views expressed herein and investors are advised to independently evaluate the market conditions/risks involved before making any investment decision. The research analysts who have prepared this Report hereby certify that the views/opinions expressed in this Report are their personal independent views/opinions in respect of the subject company.

Disclaimer: This Research Report is for the personal information of the authorized recipient and doesn't construe to be any investment, legal or taxation advice to the investor. It is only for private circulation and use. The Research Report is based upon information that we consider reliable, but we do not represent that it is accurate or complete, and it should not be relied upon as such. No action is solicited on the basis of the contents of this Research Report. The Research Report should not be reproduced or redistributed to any other person(s)in any form without prior written permission of the SMC. The contents of this material are general and are neither comprehensive nor inclusive. Neither SMC nor any of its affiliates, associates, representatives, directors or employees shall be responsible for any loss or damage that may arise to any person due to any action taken on the basis of this Research Report. It does not constitute personal recommendations or take into account the particular investment objectives, financial situations or needs of an individual client or a corporate/s or any entity/s. All investments involve risk and past performance doesn't guarantee future results. The value of, and income from investments may vary because of the changes in the macro and micro factors given at a certain period of time. The person should use his/her own judgment while taking investment decisions. Please note that SMC its affiliates, Research Analyst, officers, directors, and employees, including persons involved in the preparation or issuance if this Research Report: (a) from time to time, may have long or short positions in, and buy or sell the securities thereof, of the subject company(ies) mentioned here in; or (b) be engaged in any other transaction involving such securities and earn brokerage or other compensation or act as a market maker in the financial instruments of the subject company(ies) discussed herein or may perform or seek to perform investment banking services for such company(ies) or act as